The Effects of the Covid-19 Pandemic on Human Behavior and Wildlife Populations along the Gradient of Urbanization



¹School of Life Sciences , ²College of Integrative Sciences and Arts , ³School of Sustainability , ⁴Natural Resources Institute , ⁵School of Geographical Sciences and Urban Planning

INTRODUCTION

- Humans can greatly affect wildlife populations and behavior through structural and behavioral disturbances, which are particularly pronounced along the gradient of urbanization.
- For example, in wildland areas, human development is largely absent and human presence may be low or relatively high due to human recreation.
- In contrast, in urban and suburban areas, human development is high and often associated with high levels of human presence.
- Importantly, although anthropogenic structural characteristics are relatively static along the gradient of urbanization for a given period, the presence of humans in recreational settings can be dynamic on daily and seasonal scales.
- The onset of the Covid-19 pandemic created a unique opportunity to evaluate how a rapid change in human behavior can affect wildlife populations and behavior along the urbanization gradient.

RESEARCH OBJECTIVES

The overall objective of our study is to use a before-after-controlimpact (BACI) study design to understand how sudden changes in human behavior can affect wildlife behavior and populations along the gradient of urbanization. Specifically, we will:

- Evaluate how human behavior (Fig. 1) changed due to the Covid-19 pandemic along the gradient of urbanization.
- Analyze wildlife species' response (Fig. 2) to changing human 2. behaviors by evaluating wildlife occupancy and daily activity patterns.



Fig 1. Humans walking in suburban area



Fig 2. Coyote along human trail

Olivia Nguyen¹, Heather Bateman², Dan Childers³, Jeffrey Haight¹, Sharon Hall¹, Nicola Koper⁴, Kelli Larson^{3,5}, and Jesse Lewis²

METHODS

Fifty remote wildlife cameras were placed across the gradient of urbanization within the Phoenix-Valley (Fig. 3).

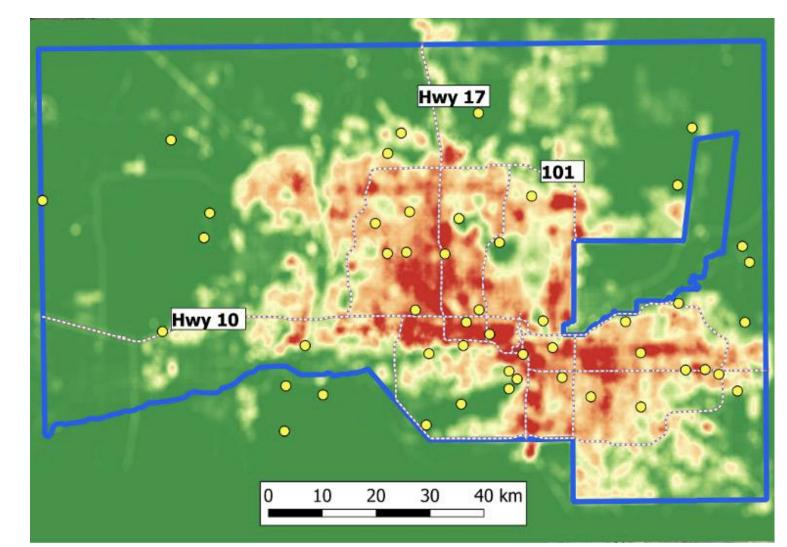
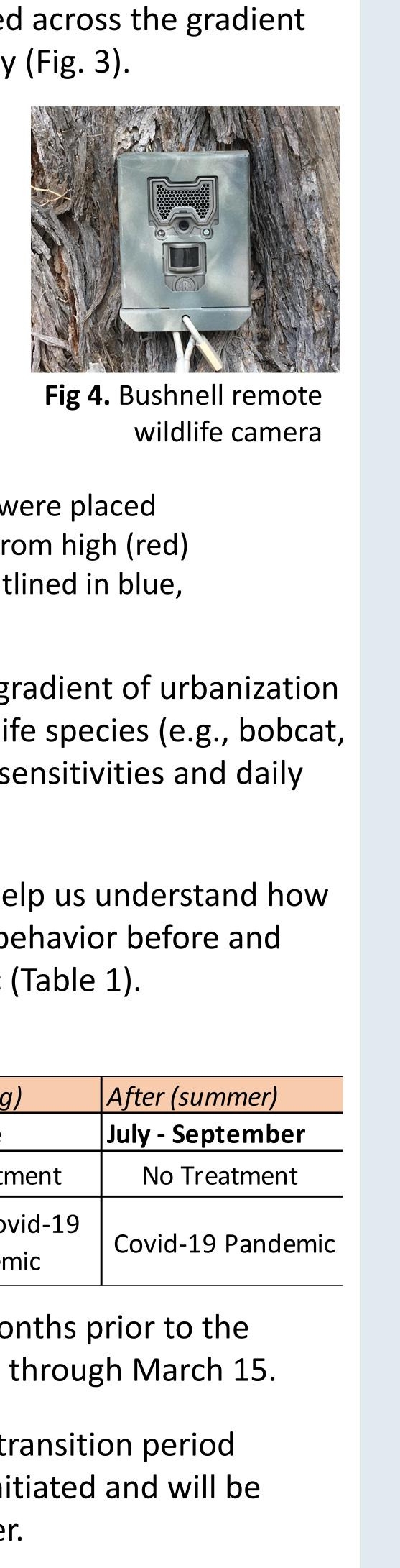


Fig 3. Remote wildlife cameras (yellow dots) were placed across the gradient of urbanization, ranging from high (red) to low (green). The CAP LTER study area is outlined in blue, and roads are shown with the dashed lines.

- Wildlife camera data captured along the gradient of urbanization will be utilized to evaluate a suite of wildlife species (e.g., bobcat, coyote, gray fox, & javelina) with varying sensitivities and daily activity patterns.
- We will then use a BACI study design to help us understand how wildlife responded to changes in human behavior before and after the onset of the Covid-19 pandemic (Table 1).

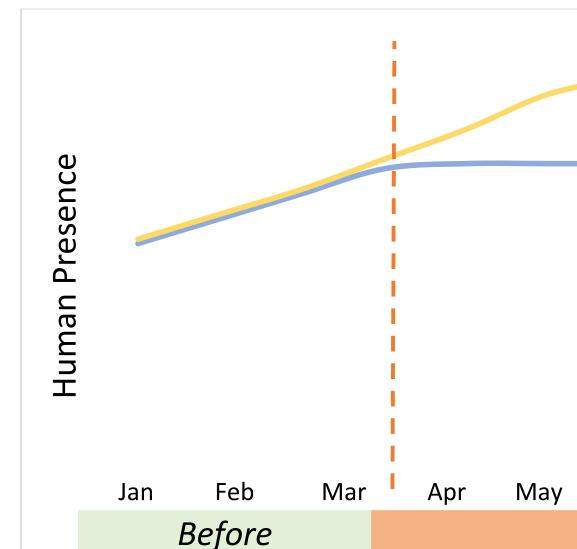
	, 0	
	Before	After (spring
	January - March 15	April - June
2019 (Control)	Pre	No Treatn
2020 (<i>Impact</i>)	Pre	Start of Cov Panden

- **Table 1.** The BACI study design
- The "before" period will consist of the months prior to the onset of the Covid-19 pandemic, January through March 15.
- The "after" period will begin following a transition period when initial Coivd-19 related protocols initiated and will be split into two seasons: spring and summer.
- We will compare the same periods of 2020 (the impact year) to the same periods the year prior in 2019 (the control year).
- Occupancy modeling and daily activity pattern analysis will be utilized to study wildlife's response to human behavior.



HYPOTHESES AND PREDICTIONS

will be lower in urban areas.



- We expect that in wildland areas where human activity activity decreased, wildlife species will increase their use of area.
- overall daily activity.

Fig 6. Prediction of wildlife daily activity changes to human activity in wildland areas.



----Control Increase in human activity 0:00 3:00

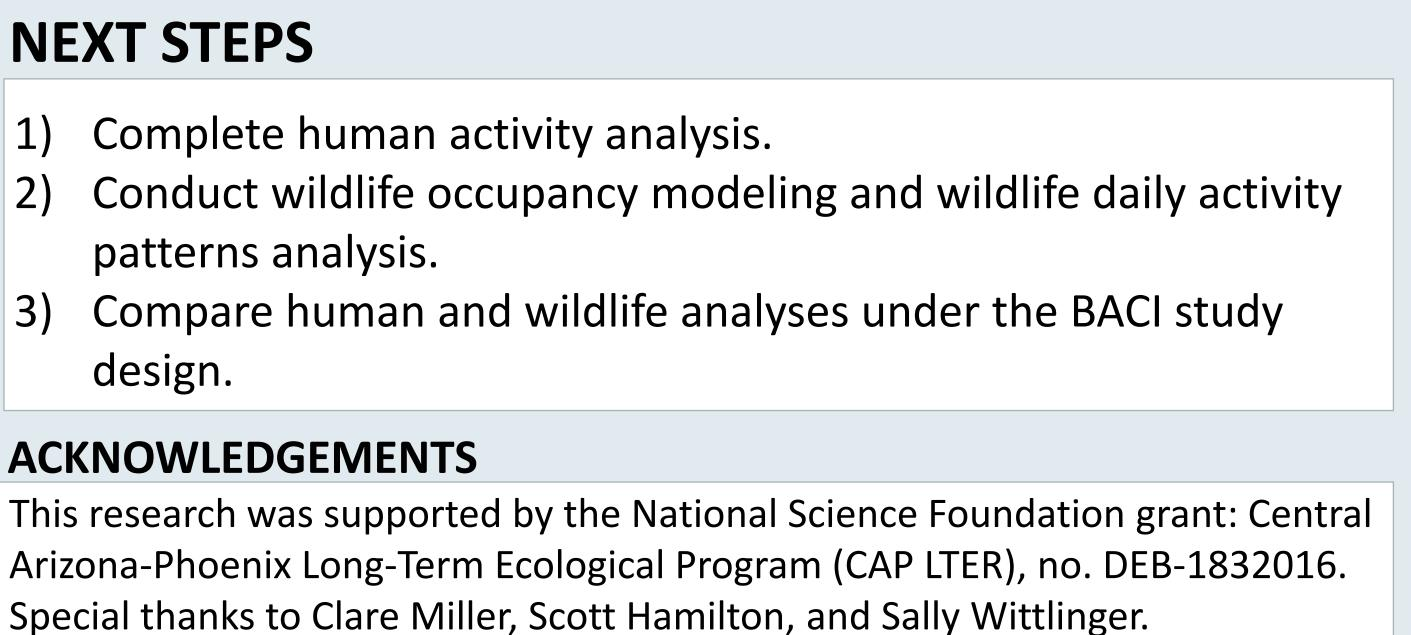
Time of Day

NEXT STEPS

- 1) Complete human activity analysis.
- patterns analysis.
- 3) design.

ACKNOWLEDGEMENTS

Special thanks to Clare Miller, Scott Hamilton, and Sally Wittlinger.



We also expect that in wildland areas where human activity increased, wildlife will decrease diurnal activity and increase crepuscular activity (Fig. 6). In contrast, we expect that in urban areas where human activity decreased, wildlife will increase

increased, wildlife species will decrease their area of area. Consequently, we expect that in urban areas where human

2019 (Control)				
<u> </u>				
	•			
Jun	Jul	Aug		
After				

Fig 5. Prediction of human activity in wildland areas

We predict that human activity in wildland areas will be higher in the spring and summer of 2020 compared to 2019 (Fig. 5) and

